Tibeliusgatan 7 S-761 50 NORRTÄLJE **SWEDEN**

Phone Fax

+46 - 176 13930 +46 - 176 13935

International

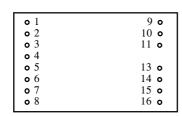
Domestic 0176-13930 0176-13935

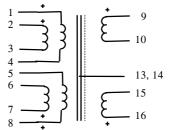
Audio Transformer LL1550

LL1550 is an audio transformer with rather high turns ratio and with a variety of connection alternatives. The transformer is built up from two coils, each with a secondary winding surrounded by shields and two primary windings. This structure results in an excellent frequency response. All winding ends are available on the pins. The transformer is ideally used in applications where the high turns ratio is utilized, e.g. in a D.I. box. The LL1550 is made with amorphous core material. As this type of core does not store energy (unlike conventional mu-metal cores) the low frequency resonance with external capacitors is practically eliminated. Refer to the backside of this sheet for termination alternatives.

Turns ratio: 1+1+1+1:4+4Dims: (Length x Width x Height above PCB (mm)) 30 x 22.5 x 14.5

Pin Layout (viewed from pins side) and Windings Schematics:





Spacing between pins: 2.54 mm (0.1") **Spacing between rows of pins:** 22.86 mm (0.9") 30 g

Weight:

1.5 mm Rec. PCB hole diameter:

Static resistance of <u>each</u> primary (average): 33Ω 265Ω Static resistance of <u>each</u> secondary (average): > 280 kHz**Self-resonance point:**

Recommended load for best square-wave response

(Termination alternative A below): $6.7 \text{ k}\Omega + 470 \text{ pF}$

Frequency response

(source 150 Ω , load (6.7 k Ω + 470 pF) in parallel with 56 k Ω): 10 Hz - 70 kHz +/- 0.5 dB @ 0 dBU

Loss across transformer (at midband with termination as above): 0.3 dB

Core: Amorphous Strip Isolation between windings / between windings and shields: 3 kV / 1.5 kV

Data at different termination alternatives, showed on the back side of this sheet:

Termination	Turns	Copper Resistance	Idle impedance	Suggested Use	THD < 0.5% @40 Hz
Alternative	ratio	prim/sec	@40 Hz, 0dBU		primary level /
					real source impedance
A	1:2	130Ω / 530Ω	40kΩ / 160kΩ	$600 \Omega / 10 k\Omega$	12 dBU / 150Ω
В	1:2	$33\Omega / 133\Omega$	$10k\Omega / 40k\Omega$	$200\Omega / 10 \text{ k}\Omega$	$6 \mathrm{dBU} / 40 \Omega$
С	1:4	33Ω / 530Ω	10kΩ / 1600kΩ	$200\Omega / 5k\Omega$	6 dbU / 40Ω
D	1:4	8Ω / 133Ω	$2.5 \mathrm{k}\Omega$ / $40 \mathrm{k}\Omega$	$200\Omega / 1k\Omega$	-1 dBU / 10Ω
Е	1:8	8Ω / 530Ω	2.5 k Ω / 160 k Ω	$200\Omega / 10k\Omega$	-1 dBU / 10Ω

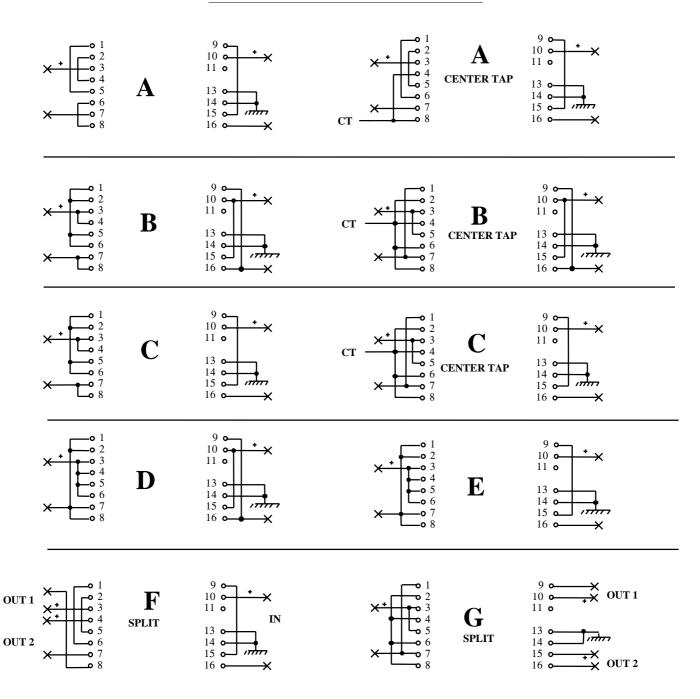
F (Split) 4:1+1 530Ω / 66Ω + 66Ω

 $1:2+2-33\Omega$ / $265\Omega+265\Omega$ Left side can also be connected as $B_{CenterTap}$ (1:1+1) or D (1:2+2) G (Split)

R940912



LL1550 Termination Alternatives (Left side is input if not stated otherwise) !!!!! Pin's side views !!!!!



R940324